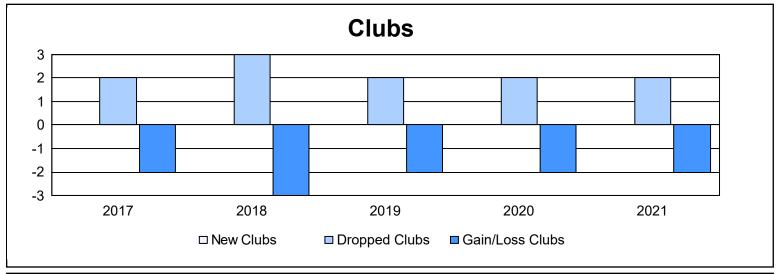
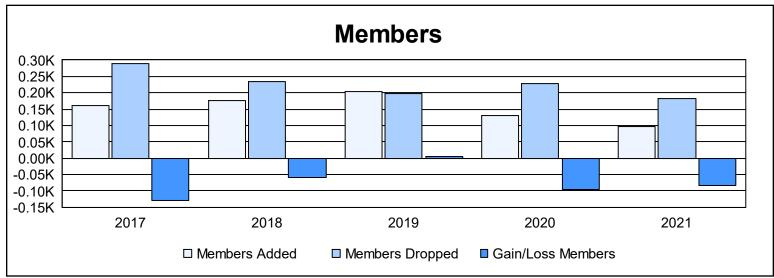
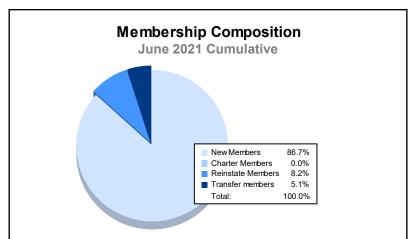
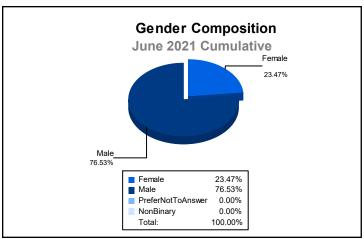
District 1 BK As of June 2021 Cumulative

Year	New Clubs	Dropped Clubs	Gain/ Loss Clubs	New Members	Charter Members	Reinstate Members	Transfer Members	Total Member Added	Total Members Dropped	Gain/ Loss Members
2016-2017	0	2	-2	127	1	25	8	161	289	-128
2017-2018	0	3	-3	158	0	14	4	176	234	-58
2018-2019	0	2	-2	173	0	27	5	205	199	6
2019-2020	0	2	-2	119	1	5	6	131	228	-97
2020-2021	0	2	-2	85	0	8	5	98	181	-83
Average	0	2	-2	132	0	16	6	154	226	-72









MBR0065 Page 2 of 2 11/15/2021 2:33:24AM